1540 Side Mounted Pneumatic Level Switch

Form 1337CM


1540 is a horizontally mounted, floatoperated level switch suitable for plant and OEM applications where pneumatic valve operation is required to signal presence or absence of liquid at a discrete level. The float arm moves a magnet which in turn moves a shuttle that either blocks or allows pilot pressure to pass and operate ancillary equipment. Actuation (deactuation) can be reversed by rotating the unit 180 degrees or switching inlet connections (see below).

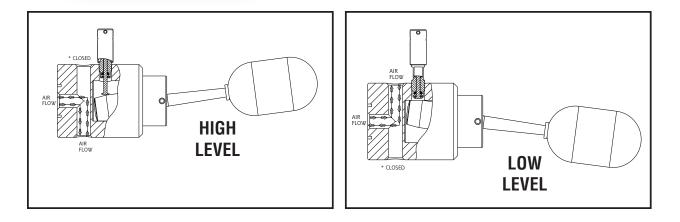
The supply media must be filtered and oil free. Air is the usual media; however, any dry, filtered gas can be used.

Product Specifications

Orientation	Horizontal mount only			
Body Material	316 Stainless Steel			
Connection Size	2" NPT(M)			
I/O Connection	1/4" NPT(F)			
Pilot (supply) Pressure	0-30 psi (0-2 BAR)			
	or 0-80 psi (0-5.5 BAR)			
Flow Rate @ Max Pilot Pressure	e 60 SCFH (1.7 CMH)			
Maximum Process Pressure	1500 psi (103 BAR)			
Process Temperature Range	–40 to 400°F			
	(-40 to 204°C)			
Minimum Specific Gravity	0.65			
Weight	3.5 lbs. (2 kg)			

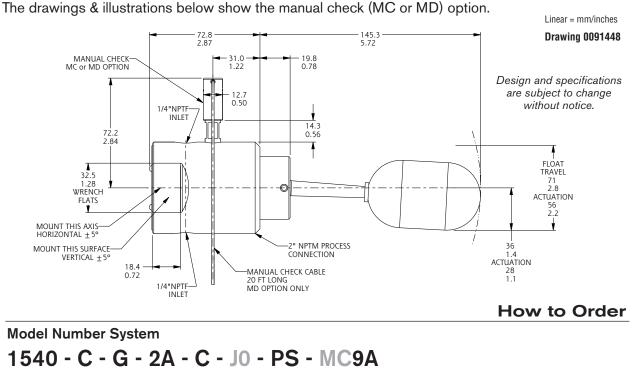
SCFH - Standard cubic feet per hour CMH - Cubic meter per hour





1540 Side Mounted Pneumatic Level Switch

Dimensions



1540 - C - G - 2A - C - J0 - PS - MC9A				
			2	Optional Accessories
		1		Insert accessory designator(s) as needed
			BB	Wetted parts are cleaned for industrial oxygen service
			MC*	Manual check accessory (uses Viton GLT o-rings)
			MD*	Manual check accessory (uses Viton GLT o-rings) with 20' remote cable
		.	NC	NACE construction - MR 01-75 / ISO 15156 2003. Available only with 316SS materials of construction
Switches	1		PP	Tag, fiber. Attached with plastic wire to housing. Stamped with customer specified tagging information.
Pilot (Supply) Pressure: 0-30 psi (0-2 BAR) Flow Rate @ 30 psi Supply: 60 SCFH (1.7 CMH) Pilot (Supply) Pressure: 0-80 psi (0-5.5 BAR) Flow Rate @ 80 psi Supply: 60 SCFH (1.7 CMH)	J1		RR	Tag, stainless steel. (Attached with stainless steel wire to housing. Stamped with customer specified tagging information. 2 lines, 18 characters and spaces per line.)
				Stainless steel nameplate permanently attached to housing. Stamped with customer specified tagging information.
				Fungicidal varnish. Covers exterior except working parts.
				*Manufacturer limits on Viton GLT are -40 to 400°F.
1540 C G 2A C	JO	PS	MC	9AModel Number

Form 1337CM

How to Order

Test Certificates

	Certificates	C1	C3	C4	C7	B7
	Calibration	•				•
1540 Pneumatic Level Switch	Inspection Report		•			•
	Compliance / Conformance			•		•
	QA Test Report				•	

Replacement Parts

Designator	Description
3130040	20' Remote Cable with two cable crimps**
3100152	Float
9227012	Float & Arm Assembly
9227024	Manual Check Accessory (uses Viton GLT O-ring) (MC)**
9227025	Manual Check Accessory with remote 20' cable (MD)**

**Unit must have originally been supplied with MC or MD option.

Limited Warranty

Cameron agrees to repair or replace any switch found to be defective in material or workmanship within five years from date of shipment. The limited warranty is valid only if the switch was installed in accordance with published factory installation instructions, operated within the design limitations stated on the nameplate, and returned to the factory for inspection, freight prepaid, within the warranty period. Contact the factory for return authorization. No claim for labor or consequential damages will be allowed.

3/4

NORTH AND SOUTH AMERICA

14450 JFK Blvd. Houston, TX 77032 USA Tel 1 281 582 9500 ms-us@c-a-m.com

7300 Nix Dr. Duncan, OK 73533 USA Tel 1 580 470 9600 ms-us@c-a-m.com

1000 McClaren Woods Dr. Coraopolis, PA 15108 USA Tel 1 724 273 9300 gasufm@c-a-m.com

7944 10th Street NE Calgary, Alberta T2E 8W1 Canada Tel 1 403 291 4814 ms-canada@c-a-m.com

EUROPE, AFRICA, CASPIAN AND RUSSIA

3 Steyning Way Southern Cross Trading Estate Bognor Regis West Sussex PO22 9TT England, UK Tel 44 1243 826741 ms-uk@c-a-m.com

ASIA PACIFIC AND MIDDLE EAST

Suite 16.02 Menara AmFirst No. 1 Jalan 19/3 46300 Petaling Jaya Selangor Darul Ehsan Malaysia Tel 603 7954 0145 ms-kl@c-a-m.com

Level 9, Al Jazira Club Tower A P.O. Box 47280, Muroor Road Abu Dhabi United Arab Emirates Tel 971 2 596 8400 ms-uk@c-a-m.com

Learn more about Cameron's measurement solutions at: www.c-a-m.com/measurement



HSE Policy Statement At Cameron, we are committed ethically, financially and personally to a working environment where no one gets hurt and nothing gets harmed.