mail: sales-vac@budenberg.co.uk

Web: www.budenberg.co.uk

# Model: V100P

A line of pneumatic valve positioners incorporating over sixty years of design, manufacturing and marketing expertise, creating one of the most durable, reliable instruments on the market.

This positioner can be ordered as a base pneumatic model but can be converted to a standard electropneumatic, IS, Ex or Fail Freeze model in a matter of minutes, without removing the unit from its installation.

Accessories in the way of gauges, feedback modules or a raised indicator can be added in a matter of minutes.

Maximum modularity equals maximum flexibility and with a simple design and quality components, the performance is a maximum as well.

## Input Signal

20-100KPa (3-15PSI)

#### Supply Pressure

<1MPa (<145 PSI)

## **Linearity Error**

<0.7% FS

# Hysteresis

<0.4% FS

# Repeatability

<0.3% FS

### Pressure Gain

@ 600KPa (87PSI) according to ISA S75.13 750 Pout/Pin 49% Pout/%Pin

## Air Capacity

@ 200KPa (29PSI)	270SLM	9.55CFM
@ 600KPa (87PSI)	800SLM	28.3SCFM
@ 1MPA (145PSI)	1350SLM	47.1SCFM

# **Bleed Rate**

@ 200KPa (29PSI)	5SLM	0.18SCFM		
@ 600KPa (87PSI)	15SLM	0.53SCFM		
@ 1MPA (145PSI)	25SLM	0.88SCFM		

# Temperature Range


-40 to +85 Celsius (-40 to +185 Fahrenheit)

#### **Benefits**

Simple calibration. With the non-interactive zero and span adjustment and the external zero adjustment, calibration is simple and time saving.

Flexibility. One housing for pneumatic or electro-pneumatic. The I/P can be installed or removed at any time. Multiple mounting capability. Standard indicator allows for air to open or air to close operation. Flat or raised indicator available. F05 standard housing with changeable drives.

# PNFUMATIC VALVE POSITIONER



#### Thread sizes

Air connections 1/4"G

Optional 1/4"NPT

Electrical entry M20

Optional 1/2 "NPT or PG13.5

Gauge ports 1/8"G

Optional 1/8"NPT

# **Ingress Protection**

IP66 (NEMA 4X)

# Surface Finish

Powder Polyester

#### Weight

1.6Kg (3.5lbs)

#### **Options**

Various Spindles for different actuators Various cams Gauges Feedback modules Indicators

# **Pilot Valves**

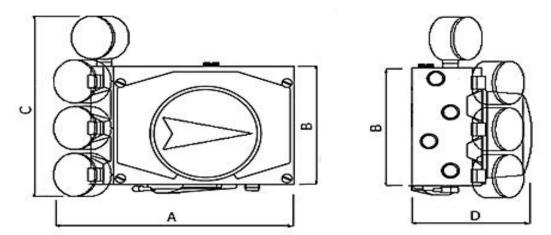
W1 Low Gain Pilot Valve, pressure gain 300 @ 600KPa Bleeds 33% less, air delivery 10% less than W3 W2 High Gain Pilot Valve, pressure gain >1000 @ 600KPa Bleeds 33% more, air delivery equal to W3 W3 Standard Pilot Valve, Air capacity and Bleed as left W1 for better stability, W2 for better response & accuracy

## **Benefits**

Maintenance friendly. The pilot valve assembly can be cleaned by removing one screw and can only be installed one way - the correct way. The gauge block is standard. I/P test point positioner loop testing.

Durable. Cast aluminium, polyester coated housing. Stainless steel retained fasteners. Double locked stainless steel cam. Quality internal parts. Unique electrical compartment fitted with an o-ring is pressure sealed by the cover.

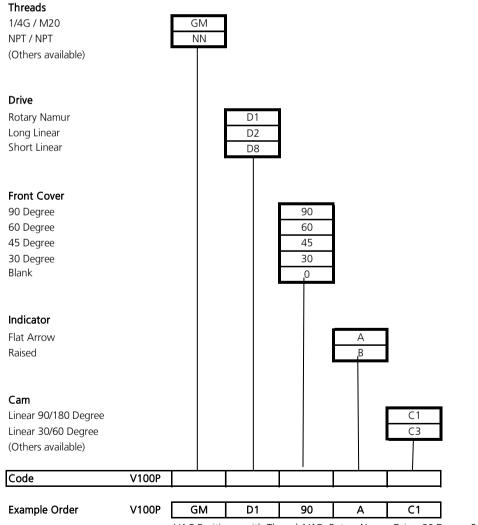
Rev-05 June 2013 Datasheet VAC-001 Dimensions Model: V100P



Positioner shown with Pressure Gauges.

Model No	Α	В	С	D	Weight
V100P	191mm	110mm	168mm	90mm	1.6 Kg

# **Ordering Specification**



VAC Positioner with Thread 1/4G, Rotary Namur Drive, 90 Degree Front Cover Flat Arrow Indicator with a Linear 90 / 180 Degree Cam